

### Product Highlights

- Designed to replace fiber optic light sources in coaxial/ lensing applications
- Compact light head provides efficient thermal management to promote long LED life
- Optional couplers available for use with Dolan-Jenner, Fostec, and Moritex fiber bundles - see the CP112 page in accessories



- User selectable light intensity on 24v version
- · Available in a wide range of wavelengths

### General Specifications

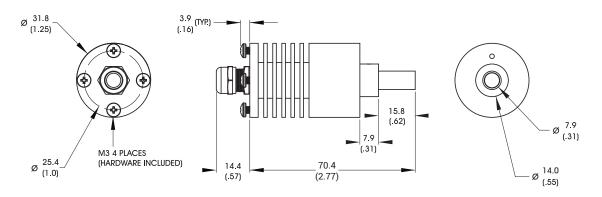
	Color	24v Current	All Other Controls
	WHI	0.09 A <sup>1</sup>	0.23 A Max
Electrical Specifications	405, 455, 470, 505, 530, 590, 625, 660	0.16 A <sup>1</sup>	0.25 A Max
	365, 375, 385, 395	0.06 A <sup>1</sup>	0.08 A Max
	730, 850, 940	0.14 A <sup>1</sup>	0.10 A Max
Normal Operating Temperature	0-60°C		
Weight (g)	85.1 g (3.0 oz)		
Standard Cable Information	Up to 2 meters (80") long - 105°C rated PVC jacket, foil shield with drain.		
Photobiological Risk Factor IEC 62471	Exempt Applicable Wavelengths: 850, 940 Group 1 (Low-Risk) Applicable Wavelengths: 455, 470, 505, 530, 590, 625, 660, 730, WHI Group 2 (Moderate Risk) Applicable Wavelengths: 365, 375, 385, 395, 405		
Compliance	CE ROHS IEC 62471		
IP Rating	IP50		
Lumen Maintenance	L70 = 50,000 hours		

<sup>&</sup>lt;sup>1</sup> The "24V" model of this light has an internal driver which regulates the output current. The driver includes a 0-10VDC control for analog dimming along with the standard 24V input power leads.

Do not connect the 24V model to anything other than a voltage-mode DC power supply. Attempting to connect the 24V version to any 3rd party driver, controller, or current source may cause damage to the light or internal driver.

See the wiring and specification for more information.

# Mechanical Specifications



DIMENSIONS ARE IN MILLIMETERS (INCHES)

# Part Number Key

Model	_	Spectral Wavelength	Connector/ Control	_	Alternative Connector
SL162	_	XXX	XX	_	XXX
SL162		(UV) 365 (UV) 375 (UV) 385 (UV) 395 (violet) 405 (royal blue) 455 (blue) 470 (cyan) 505 (green) 530 (amber) 590 (red orange) 625 (red) 660 (IR) 730 (IR) 850 (White) WHI	C1 C5 IC I3 I3S 24		M12 <sup>1</sup>
Ex: SL162-W SL162-W	'HIC1 'HII3-M12	<sup>1</sup> Available with IC, I3, I3S and 24v options only			

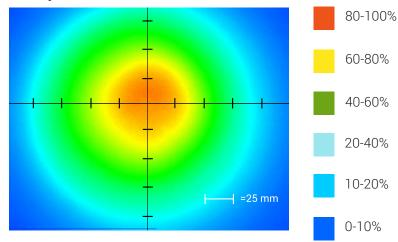
Stock Product: shipped within 3 days Build to Order. shipped within two weeks SL162-WHI24

## Connector | Control Options

C1 Connector	C5 Connector	ICS 2 (IC)	ICS 3 (I3)	ICS 3S (I3S)	24
For use with: DCS Series Controllers	For use with: Pulsar 320 Strobe Controller.	Continous in-line controller  Powered with: 24V power supply	Combination strobe/continous in-line controller Powered with: 24V power supply	Default-OFF strobe/continous in-line controller Powered with: 24V power supply	Flying/tinned leads  Powered with:  24V power supply

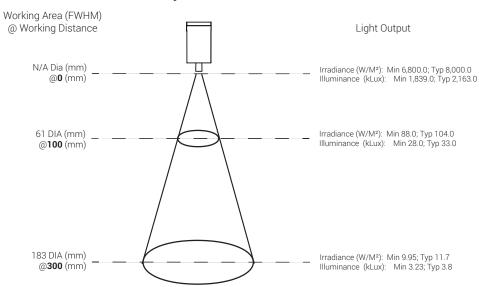
## Optical Performance

### **Intensity Distribution**



Optical measurement taken using SL162-WHIIC Rev. A @300mm

#### Area of Illuminance & Intensity



# Operation and Wiring

ICS 2 (IC)

Pin (M12)	Function	Wire Color
1	+24 VDC	Brown
2	0-10 VDC Analog Control	White
3	GND	Blue
4	GLO	Black
5	N/A	Gray

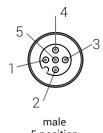
ICS 3 (I3 and I3S)

Pin (M12)	Function	Wire Color
1	+24 VDC	Brown
2	Reserved	White
3	GND	Blue
4	PNP/Active High Trigger	Black
5	0-10 VDC Analog Control	Gray

24 Volt

Pin (M12)	Function	Wire Color
1	+24 VDC	Brown
2	N/A	White
3	-24 VDC	Blue
4	N/A	Black
5	N/A	Gray

**Optional M12 Pinout** 



5-position

#### Warranty Information

Every Advanced illumination, Inc. (Ai) product is thoroughly inspected and tested before leaving the factory. Products are warranted to be free of defects in workmanship and materials for a period of two years from the original date of purchase. Should a defect develop during this period, please contact Ai Customer Service or your Ai distributor for a Return Merchandise Authorization (RMA), and return the complete product, freight prepaid, to Ai. If a defect is found, Ai will - at our discretion - repair or replace the product without charge. Ai claims no liability for any implied warranties, including "merchantability" and "fitness for a specific purpose."

#### Electromagnetic Compatibility

This product was tested and complies with the regulatory requirements and limits for electromagnetic compatibility (EMC) as stated in the product specifications. These requirements and limits are designed to provide reasonable protection against harmful interference only when the product is operated in its intended industrial electromagnetic environment. To minimize the potential for electromagnetic interference or unacceptable performance degradation, install and use this product in strict accordance with the instructions in the product documentation.

#### Customer Service

For information on existing orders, or to make an order adjustment, contact us Monday through Friday 8:00 am to 5:00 pm, EST or send an email to orders@advill.com.

### Company Information

#### **Advanced Illumination**

440 State Garage Road, Rochester VT. 05767

Phone: 802.767.3830 Fax: 802.767.3831

Email: info@advancedillumination.com

Web: advancedillumination.com

© 2015 Advanced Illumination Inc. All rights reserved