

Classic Low Power Bright Field Ring Light

Product Highlights

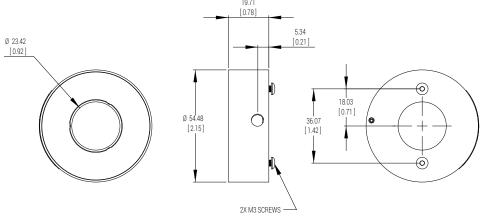
- Light weight, efficient space saving design
- Axial light source designed for small, non-specular objects or inspections with limited space



General Specifications

	Color	24v Current	All Other Controls	
Electrical Specifications	625, 660, 880	0.12 A	0.06 A Max	
	395, 470, 520, WHI	0.08 A	0.04 A Max	
Normal Operating Temperature	0 - 60°C			
Weight (g)	58.9g (2.08 oz)			
Standard Cable Information	Up to 2 meters (80") long - 105°C rated PVC jacket, foil shield with drain.			
Photobiological Risk Factor IEC 62471	Exempt Applicable Wavelengths: 880 Group 1 (Low-Risk) Applicable Wavelengths: 470, 520, 625, 660, WHI Group 2 (Moderate Risk) Applicable Wavelengths: 395			
Compliance	CE ROHS IEC 62471			
IP Rating	IP40			
Lumen Maintenance	L70 = 50,000 hours			

Mechanical Specifications



DIMENSIONS ARE IN MILLIMETERS [INCHES]

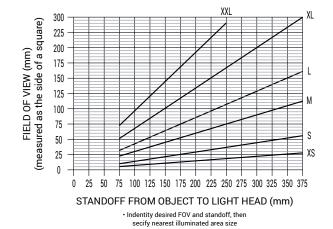
Part Number Key

Model	_	Spectral Wavelength	Stand Off	Fied of View	Connector/ Control	Optional Lighting Condition	_	Alternative Connector
RL2316	_	XXX	XXX	XXX	XX	Х	_	XXX
RL2316		(UV) 395 ² (blue) 470 (green) 520 (red orange) 625 (red) 660 (infra red) 880 (white) WHI	See chart to compute standoff.	XS S M L XL XXL	C1 C5 IC I3 I3S 24	D (Diffuser) P ³ (Polarizer)		M12 ¹
Ex: RL2316-395100XXLC1D RL2316-625150XLI3P-M12 Available with IC, I3, I3S and 24 option 2 Not available with IC and 24 options 3 Not available with UV option (blue) 470 will reduce the life of the po				options				

Stock Product: shipped within 3 days

None

Build to Order. shipped within 2 weeks

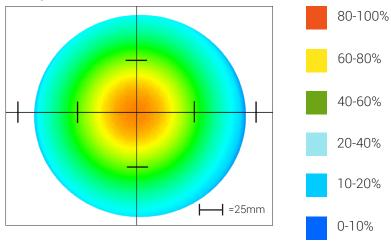


Connector | Control Options

C1 Connector	C5 Connector	ICS 2 (IC)	ICS 3 (I3)	ICS 3S (I3S)	24
For use with: DCS Series Controllers	For use with: Pulsar 320 Strobe Controller.	Continous in-line controller Powered with: 24V power supply	Combination strobe/continous in-line controller Powered with: 24V power supply	Default-OFF strobe/continous in-line controller Powered with: 24V power supply	Flying/tinned leads Powered with: 24V power supply

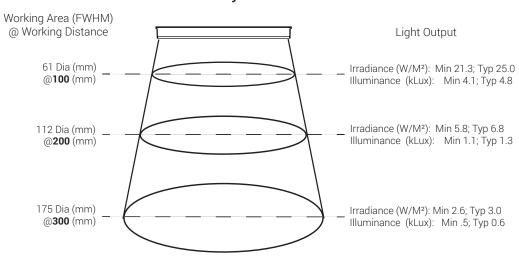
Optical Performance

Intensity Distribution



Optical measurement taken using RL2316-625100LI3 @ 100 mm

Area of Illuminance & Intensity



Operation and Wiring

ICS 2 (IC)

Pin (M12)	Function	Wire Color
1	+24 VDC	Brown
2	0-10 VDC Analog Control	White
3	GND	Blue
4	GLO	Black
5	N/A	Gray

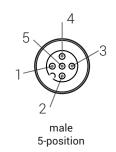
ICS 3 (I3 and I3S)

Pin (M12)	Function	Wire Color
1	+24 VDC	Brown
2	Reserved	White
3	GND	Blue
4	PNP/Active High Trigger	Black
5	0-10 VDC Analog Control	Gray

24 Volt

Pin (M12)	Function	Wire Color
1	+24 VDC	Brown
2	N/A	White
3	-24 VDC	Blue
4	N/A	Black
5	N/A	Gray

Optional M12 Pinout



Warranty Information

Every Advanced illumination, Inc. (Ai) product is thoroughly inspected and tested before leaving the factory. Products are warranted to be free of defects in workmanship and materials for a period of two years from the original date of purchase. Should a defect develop during this period, please contact Ai Customer Service or your Ai distributor for a Return Merchandise Authorization (RMA), and return the complete product, freight prepaid, to Ai. If a defect is found, Ai will - at our discretion - repair or replace the product without charge. Ai claims no liability for any implied warranties, including "merchantability" and "fitness for a specific purpose."

Electromagnetic Compatibility

This product was tested and complies with the regulatory requirements and limits for electromagnetic compatibility (EMC) as stated in the product specifications. These requirements and limits are designed to provide reasonable protection against harmful interference only when the product is operated in its intended industrial electromagnetic environment. To minimize the potential for electromagnetic interference or unacceptable performance degradation, install and use this product in strict accordance with the instructions in the product documentation.

Customer Service

For information on existing orders, or to make an order adjustment, contact us Monday through Friday 8:00 am to 5:00 pm, EST or send an email to orders@advill.com.

Company Information

Advanced Illumination

440 State Garage Road, Rochester VT. 05767

Phone: 802.767.3830 Fax: 802.767.3831

Email: info@advancedillumination.com

Web: advancedillumination.com

© 2015 Advanced Illumination Inc. All rights reserved