

High Performance Bright Field Ring Light

Product Highlights

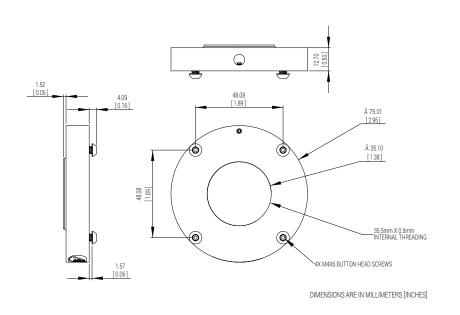
- 75.0 mm (2.95") O.D ring light provides high intensity illumination
- Very low profile only 14.2 mm (.56")
- Optional adapter rings for camera lens mounting

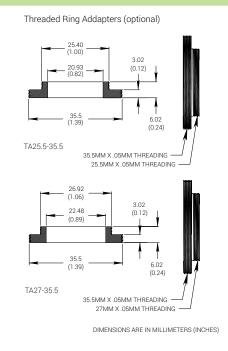


General Specifications

	Color	24v Current	All Other Controls
	365, 375, 385, 395, 405	0.24 A	0.31 A Max
Electrical Specifications	455, 470, 530, WHI	0.24 A	0.29 A Max
	590, 625	0.12 A	0.29 A Max
	850, 940	0.24 A	0.27 A Max
Normal Operating Temperature	0 - 60°C		
Weight (g)	164 g (5.78oz)		
Standard Cable Information	Up to 2 meters (80") long - 105°C rated PVC jacket, foil shield with drain.		
Photobiological Risk Factor IEC 62471	Exempt Applicable Wavelengths: 850, 940 Group 1 (Low-Risk) Applicable Wavelengths: 455, 470, 530, 590, 625, WHI Group 2 (Moderate Risk) Applicable Wavelengths: 365, 375, 385, 395, 405		
Compliance	CE ROHS IEC 62471		
IP Rating	IP50		
Lumen Maintenance	L70 = 50,000 hours		

Mechanical Specifications





Part Number Key

Model	-	Spectral Wavelength	Connector/ Control	Optional Light Conditioning	_	Alternative Connector
RL121	_	XXX	XX	Χ	_	XXX
RL121		(UV) 365 (UV) 375 (UV) 385 (UV) 395 (violet) 405 (royal blue) 455 (blue) 470 (green) 530 (amber) 590 (red orange) 625 (infra-red) 850 (infra-red) 940 (white) WHI	C1 C5 IC I3 I3S 24	D ² (diffuser) P ² (polarizer)		M12 ¹
Ex: RL121-470C5D RL121-WHI24P-	M12			² Not availab	le with UV opt	nd 24 options only ion life of the polarizer

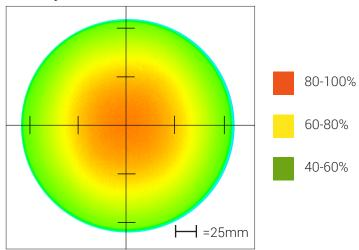
Stock Product: shipped within 3 days Build to Order. shipped within two weeks RL121-WHIIC

Connector | Control Options

C1 Connector	C5 Connector	ICS 2 (IC)	ICS 3 (I3)	ICS 3S (I3S)	24
For use with: DCS Series Controllers	For use with: Pulsar 320 Strobe Controller.	Continous in-line controller Powered with: 24V power supply	Combination strobe/continous in-line controller Powered with: 24V power supply	Default-OFF strobe/continous in-line controller Powered with: 24V power supply	Flying/tinned leads Powered with: 24V power supply

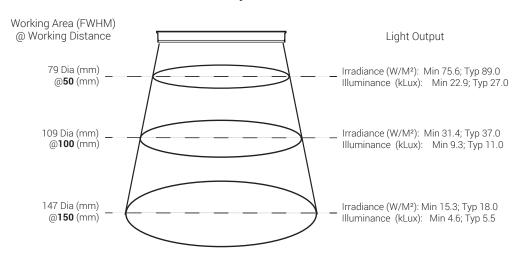
Optical Performance

Intensity Distribution



Optical measurement taken using RL121-WHIIC Rev. A @ 100 mm

Area of Illuminance & Intensity



Operation and Wiring

ICS 2 (IC)

Pin (M12)	Function	Wire Color
1	+24 VDC	Brown
2	0-10 VDC Analog Control	White
3	GND	Blue
4	GLO	Black
5	N/A	Gray

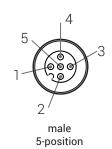
ICS 3 (I3 and I3S)

Pin (M12)	Function	Wire Color	
1	+24 VDC	Brown	
2	Reserved	White	
3	GND	Blue	
4	PNP/Active High Trigger	Black	
5	0-10 VDC Analog Control	Gray	

24 Volt

Pin (M12)	Function	Wire Color
1	+24 VDC	Brown
2	N/A	White
3	-24 VDC	Blue
4	N/A	Black
5	N/A	Gray

Optional M12 Pinout



RL121

Warranty Information

Every Advanced illumination, Inc. (Ai) product is thoroughly inspected and tested before leaving the factory.

Products are warranted to be free of defects in workmanship and materials for a period of two years from the

original date of purchase. Should a defect develop during this period, please contact Ai Customer Service or your

Ai distributor for a Return Merchandise Authorization (RMA), and return the complete product, freight prepaid, to Ai.

If a defect is found, Ai will - at our discretion - repair or replace the product without charge. Ai claims no liability for

any implied warranties, including "merchantability" and "fitness for a specific purpose."

Electromagnetic Compatibility

This product was tested and complies with the regulatory requirements and limits for electromagnetic compatibility

(EMC) as stated in the product specifications. These requirements and limits are designed to provide reasonable

protection against harmful interference only when the product is operated in its intended industrial electromagnetic

environment. To minimize the potential for electromagnetic interference or unacceptable performance degradation,

install and use this product in strict accordance with the instructions in the product documentation.

Customer Service

For information on existing orders, or to make an order adjustment, contact us Monday through Friday 8:00 am to

5:00 pm, EST or send an email to orders@advill.com.

Company Information

Advanced Illumination

440 State Garage Road, Rochester VT. 05767

Phone: 802.767.3830

Fax: 802.767.3831

Email: info@advancedillumination.com

Web: advancedillumination.com

© 2015 Advanced Illumination Inc. All rights reserved